For ordering assembled PCB from JLC you need

- Gerber ZIP file
- BOM Bil of Material file (csv format)
- CPL ,Component Location file' (csv format)

JLCPCB	HOME	CAPABILITIES	ABOUT US	SUPPORT -	
  }  }  }	PCB				MT-Stencil
		Only accept Instructi	ur gerber file zip or tar,Max 10 M ons for ordering pload History >>	D	
Layers 😔	1	2 4 6			
Dimensions 😔	100	* 100	mm Y		
PCB Qty 🕄	5	•			
Different Design 😔	1	2 3 4			
Delivery Format 😌	Single PC	B Panel by Cus	stomer	el by JLCPCB	

Go to <a href="https://jlcpcb.com/">https://jlcpcb.com/</a> log in (or register) and select ,QUOTE NOW'

Click ,Add your Gerber File' and select the Gerber ZIP file provided.

On successfull load JLC will show you the board design and the correct dimensions

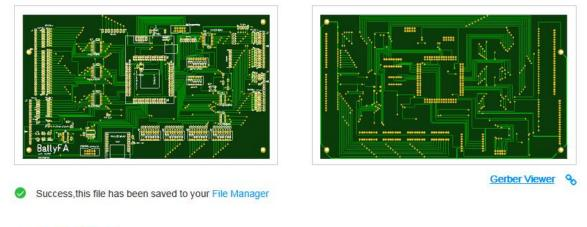
Note:

Check if you have valid dimensions as in the example below ( 6.1x10.43 inches in this case). Sometimes the JLC loader does not recognize PCB border outline and cannot calculate the dimensions.

In this case just repeat the upload, in most cases the error will go away.

## Detected 2 layer board of 155x265mm(6.1x10.43 inches) .

Your upload has finished processing. Enter the project details below and we'll move on to checking all the individual layers to make sure that they're correct.



Layers 😣	1	2	4	6	
Dimensions 😗	15	5 *	265	5	mm

You may want to change the quantity here.

Layers (	1 2 4 6	
Dimensions 🕄	155 * 265 mm ~	
PCB Qty ;	10 🔻	
Different Design 💡	1 2 3 4	
Delivery Format 🕄	Single PCB / Panel by Customer Panel by JLCPCB	
PCB Thickness 🕄	0.4 0.6 0.8 1.0 1.2 1.6 2.0	
PCB Color 🕄	Green Red  Yellow Blue White Black	CK
Surface Finish 💡	HASL(with lead) / LeadFree HASL-RoHS ENIG-RoHS	
Copper Weight 💡	1 oz 🧹 2 oz	
Gold Fingers 💡	No Yes	
Material Type 💡	FR4-Standard Tg 130-140C	
Confirm Production file ;	No Yes	
Flying Probe Test 💡	Fully Test 🖌 Not Test	6
Castellated Holes 💡	No Yes	
Remove Order Number ③	No Yes Specify a location	

Go with the defaults fort he other values.

SMT Assembly	courant Free SMT Assembly for your PCB older
Stencil	Order together with PCB

Now scroll down and select ,SMT Assembly'



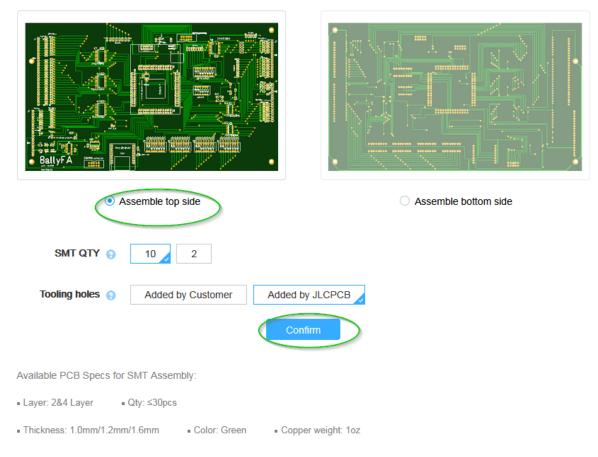
•

COUPON Free SMT Assembly for your PCB orde
--



Only accept single sided placement, we recommend you choose the side which has more SMD parts.

- The parts that are not in <u>JLCPCB SMT Parts Library</u> won't be placed on your board.
- The order panelized by v-cut can not be made with SMT assembly.



Select ,Assemble top side' and then ,Confirm'

Add BOM File	BallyFA_1_01_BOM.xisx Only accept XLS,XLSX,CSV.	
Add CPL File View Sample CPL	BallyFA_1_01_CPL_xlsx Pick&Place File,Only accept XLS,XLSX,CSV.	
Not sure where to start? Chec Tips: With EasyEDA, you can gene	k our <u>SMT FAQs page</u> . rate BOM/CPL files with a single click.	
< Go back		NEXT


Add provided BOM & CPL file and click ,NEXT'

Side Select the parts you want	to assemble on your boards.	Cannot use more than 10	kinds of Extended parts for each	order.				
1 25 parts detected, of which 2								
Upl	paded BOM Data			Reviev	v Match	ned Par	ts	
Designator	Comment	Footprint	Matched	Part Detail		Qty	Unit Price	Operate 🤇
IC1	HEF4049BT	SOIC-16	HEF4049BT SOIC-16_3.9x9.9x1.27P	Extended Part C6735	Q	1	€0.1159	confirmed
IC5	25LC256-I/SN	SOIC-8	25LC256-I/SN SOIC-8_3.9x4.9x1.27P	Extended Part C84670	Q	1	€0.6009	confirmed
IC7,IC8,IC9	CD74HC4050M96	SOIC-16	CD74HC4050M96 SOIC-16_3.9x9.9x1.27P	Extended Part C131932	Q	3	€0.2231	confirmed

Sometimes JLC changes the ,In stock parts' so make sure all selected parts are confirmed. If not please let me know and I will try to correct the error!

After checking OK, click NEXT.

## Review Parts Placement



Now JLC shows you a preview, the locations oft he parts should be correct. But you can scroll in and out to double check.

Unselected Parts(1 item) 🧿		Download U	Inselected Parts List	Weight: 1.48k
Designator	Comment	Footprint	Qty	SAVE TO CART
DESIGNATOR	COMMENT	FOOTPRINT	0	By placing your order, pls read the Terms and Conditions of JLCPCB SMT Service,

Again check for not selected parts, the line above is OK (comment line from the BOM file), now click SAVE TO CART

During the checkout process you will be asked about the shipping method.



For Germany I recommend to select , Europacket' with , Pre-pay customs duties & taxes(DDP)